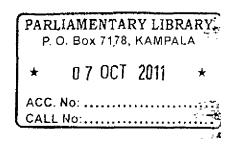
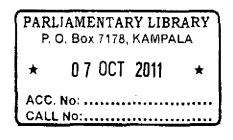


THE APPROPRIATION ACT, 2011









I SIGNIFY my assent to the bill.

· .

President

PARLIAMENTARY LIBRARY P. O. Box 7178, KAMPALA * 07 OCT 2011 * ACC. No: CALL No:



--.



THE APPROPRIATION ACT, 2011.

An Act to apply a sum of eight thousand nine hundred and two billion, one hundred and eighty seven million, twenty thousand shillings out of the Consolidated Fund to the service of the year ending on the 30th June, 2012 and to appropriate the supplies granted.

DATE OF ASSENT:

Date of Commencement:

BE IT ENACTED by Parliament as follows:

1. Commencement.

This Act shall be deemed to have come into force on the 1st day of July, 2011.

2. Issue of money out of the Consolidated Fund.

The Treasury may issue out of the Consolidated Fund and apply towards the supply granted to the Government for the service of the year ending on the 30th June, 2012, the sum of eight thousand nine hundred and two billion, one hundred and eighty seven million, twenty thousand shillings.

3. Appropriation.

Act

The sums granted by this Act shall be appropriated for the services and purposes and in the amounts specified in columns 1 and 2 of the Schedule to this Act.

4. Extension of duration of appropriation.

Any part of the sums granted by section 2 of this Act which has been, or is issued from the Consolidated Fund on or before the 30th day of June, 2012 shall be available until a date determined by the Secretary to the Treasury (not being later than the 31st day of October, 2012) for making payments which become due during the year ending on the 30th day of June, 2012 to an accounting officer or a receiver of revenue or to an officer administering a fund established under section 9 of the Public Finance and Accountability Act, 2003.

SCHEDULE

COLUMN 1 COLUMN 2 Vote Supply No. Shs.'000 RECURRENT EXPENDITURE 001. The amount required in the year ending on 30th June, 2012, for Recurrent Expenditure on salaries and expenses under the Headquarters, Departments of Monitoring and Evaluation, Monitoring and Inspection, Information, Cabinet Secretariat, Internal Security Organisation (ISO) under the Office of the President 56,309,048 002. The amount required in the year ending on 30th June, 2012, for Recurrent Expenditure on salaries and other expenses on State House 57,764,526 003. The amount required in the year ending on 30th June, 2012, for Recurrent Expenditure on salaries, expenses under the office of the Prime Minister, Finance and Administration, Cordination and Monitoring, Pacification and Special Progammes, Disaster Management and Refugees, Luwero Triangle and Karamoja Headquarters under the Office of the Prime Minister 26,140,847 004. The amount required in the year ending on 30th June, 2012, for Recurrent Expenditure on salaries and other expenses in the Office of the Minister of Defence Headquarters, UPDF Land Forces and UPDF Airforce under the Ministry of Defence... 495.256.874

2011

Appropriation Act

| | SCHEDULE-continued | |
|-------------|---|------------------------|
| | Column 1 | COLUMN 2 |
| Vote No. | | Supply |
| 005. | The amount required in the year ending on 30th June, 2012, for Recurrent Expenditure on salaries, expenses of the Headquarters, Human Resources Development, Personnel Management, Administrative Reform, Management Services, Records and Information Management, Compensation Department and the Directorate of Civil Service Inspectorate under the Ministry of Public Service | Shs:'000 29,865,874 |
| 006. | The amount required in the year ending on 30th June, 2012, for Recurrent Expenditure on salaries and expenses under Finance and Administration, Protocol and Consular, Planning Unit, Resource Centre, EAC and Ring States, Namera, African Union, Europe, Asia and Pacific, Americas and Carribean and Multilateral Organisations under the Office of the Minister of Foreign Affairs | 10,053,842 |

- 007. The amount required in the year ending on 30th June, 2012, for Recurrent Expenditure on salaries and other expenses in the Ministry of Justice and Constitutional Affairs Headquarters, Civil Litigation, First Parliamentary Counsel, Legal Advisory Services, Registrar-General, Law Council and Administrator-General
- 008. The amount required in the year ending on 30th June, 2012, for Recurrent Expenditure on salaries and other expenses of the Office of the Minister, Public Administration, Tax Policy Department, Aid Liaison, Financial Management Services, Treasury Services, Uganda Computer Services, Macro-Economic Policy Department, Economic Development Policy and Research Department, Inspectorate and Internal Audit, Budget Policy and-Evaluation Department, Infrastructure and Social Services Department, the Technical and Advisory Scrvices, Treasury Advisory Services, Inspection and Internal Audit Department, Investment and Private Sector Development Department under the Ministry of Finance, Planning and Economic Development
- 009. The amount⁴ required in the year ending on 30th June, 2012, for Recurrent Expenditure on salaries and other expenses of the Ministry of Internal Affairs Headquarters, Immigration, Government Chemist and Restructuring Contingency falling under the control of the responsible Minister
- 010. The amount required in the year ending on 30th June, 2012, for Recurrent Expenditure on salaries and other expenses in the Headquarters, Directorate of Crop Resources, Farm Development Department, Crop Protection Department, Crop Production Department, Directorate of Animal Resources, Animal Production Department, Livestock Health and Entomology, Fisheries Resources Department, and Department of Planning falling under Ministry of Agriculture, Animal Industry and Fisheries... 21.295.069

7,485,248

52,169,156

8,496,107

| | Column 1 | COLUMN 2 |
|------------|--|-------------------|
| Vote | | Supply |
| <u>No.</u> | | Shs.'000 |
| 011. | The amount required in the year ending on 30th June, 2012, for Recurrent Expenditure on salaries and other Expenses in the Ministry of Local Government, Office of the Minister, Directorate of Local Government Administration and Inspection, Decentralisation Secretariat, Development Analysis Unit, Resource Centre and Policy Analysis Unit falling under the control of the responsible Minister | 6,977,1 33 |
| 012. | The amount required in the year ending on 30th June, 2012, for Recurrent Expenditure on salaries and expenses under the Ministry of Lands, Housing and Urban Development, Office of the Minister, Finance and Administration, Physical Planning, Land Valuation and Registration, Directorate of Lands and Human Settlement, Planning and Quality Assurance, Lands and Surveys, falling under the control of the responsible Minister | 10,877.229 |
| 013. | The amount required in the year ending on 30th June, 2012, for Recurrent Expenditure on salaries and other expenses of the Ministry of Education, and Sports Headquarters, Preprimary and Primary Education, Secondary Education, Teacher Education, Business, Technical and Vocational Education, Special Education and Career Guidance, Higher Education, Education Planning, and Education Standards Agency falling under the control of the Minister | 155,326,802 |
| 014. | The amount required in the year ending on 30th June, 2012, for Recurrent Expenditure on salaries and expenses of the Ministry of Health Headquarters, Planning, Quality Assurance, Community Health, Research Institutions, Joint Clinical Research Centre, Clinical Services and National Disease Control falling under the control of the responsible Minister | 28,960,755 |
| 015. | The amount required in the year ending on 30th June, 2012, for Recurrent Expenditure on salaries and other expenses under the Ministry of Trade, Industry and Cooperatives Headquarters, External Trade, Internal Trade, Trade and Economic Affairs Department, Industry and Technology Department, Standards and Inspectorate Departments falling under the control of the responsible Minister | 4,406,570 |
| 016. | The amount required in the year ending on 30th June, 2012, for Recurrent Expenditure on salaries and other expenses in the Ministry of Works and Transport Headquarters, Road Maintenance and Construction, Quality Assurance, Building, Transport Planning and Transport Regulations falling under the control of the responsible | |
| | Minister | 19,274,811 |

;

...

PARLIAMENTARY LIBRARY P. O. BOX 7178, KAMPALA * 07 OCT 2011 ACC. No: CALL No:

Appropriation Act

| | SCHEDULE-continued | |
|-------------|--|-----------------------|
| | Column 1 | COLUMN 2 |
| Vote No. | | Supply |
| 017. | The amount required in the year ending on 30th June, 2012, for Recurrent Expenditure on salaries and other expenses under the Ministry of Energy and Minerals Development Headquarters, the Departments of Planning, Energy, Petroleum exploration, Geology, Survey and Mining falling under the control of the Responsible Minister | Shs:'000 8,353,822 |
| 018 | The amount required in the year ending on 30th June, 2012, for Recurrent Expenditure on salaries and other expenses under the Ministry of Gender, Labour and Social Development Headquarters, Planning Department, Gender and Community Development, Literacy and Special Programmes, Poverty Eradication and Economic Rights, Civil Rights and Culture, Labour and Industrial Relations and Labour Inspection falling under the control of the responsible Minister | 19,389,897 |
| 019. | | 7,185,136 |
| 020. | The amount required in the year ending on 30th June, 2012, for Recurrent Expenditure on salaries and other expenses for the Ministry of Information and Communication Technology Headquarters, Communication and Information Technology | 4,869,251 |
| 021. | The amount required in the year ending on 30th June, 2012, for Recurrent Expenditure on salaries and expenses under the Ministry of East African Community Affairs Headquarters | 15,102,439 |
| 022. | The amount required in the year ending on 30th June, 2012, for Recurrent Expenditure on salaries and other expenses under the Ministry of Tourism, Wildlife and Antiquities Headquarters, Tourism, Museums and Monuments, Directorate of Tourism, Wildlife Conservation, Museums, Wildlife and Antiquities Departments falling under the control of the responsible Minister | 5,396,585 |
| 109. | The amount required in the year ending on 30th June, 2012, for Recurrent Expenditure on salaries and other expenses for the Law Development Centre | 1,178,694 |
| 110. | The amount required in the year ending on 30th June, 2012, for Recurrent Expenditure on salaries and other expenses for the Uganda Industrial Research Institute | 5,713,000 |
| 111. | The amount required in the year ending on 30th June, 2012, for Recurrent Expenditure on salaries and other expenses of Administration and General, of Busitema University | 7,928,699 |
| 112. | The amount required in the year ending on 30th June, 2012, for Recurrent Expenditure on salaries and other expenses for the Directorate of Ethics and Integrity | 1,448,882 |

Appropriation Act

---.--

| | SCHEDULE-continued | |
|-------------|--|-------------|
| <u>.</u> | Column 1 | COLUMN 2 |
| Vote No. | | Supply |
| <u>190.</u> | | Shs. 000 |
| 113. | The amount required in the year ending on 30th June. 2012, for Recurrent Expenditure on safaries and other expenses for the Uganda National Road Authority | 27,176,315 |
| 114. | The amount required in the year ending on 30th June, 2012, for Recurrent Expenditure on salaries and other expenses for the Uganda Cancer Institute | 1,132,915 |
| 115. | The amount required in the year ending on 30th June, 2012, for Recurrent Expenditure on salaries and other expenses for the Uganda Heart Institute | 567,948 |
| 116. | The amount required in the year ending on 30th June, 2012, for Recurrent Expenditure on salaries and other expenses for the National Medical Stores | 206,811,235 |
| 117. | The amount required in the year ending on 30th June, 2012, for Recurrent Expenditure on salaries and other expenses for the Uganda Tourism Board | 1,728,880 |
| 118. | The amount required in the year ending on 30th June, 2012, for Recurrent Expenditure on salaries and other expenses for the Road Fund | 280,949,000 |
| 119. | The amount required in the year ending on 30th June, 2012, for Recurrent Expenditure on salaries and other expenses for the Uganda Registration Services Bureau | 1,758,344 |
| 120. | The amount required in the year ending on 30th June, 2012, for Recurrent Expenditure on salaries and other expenses for the National Citizenship and Immigration Control | 7,022,608 |
| 121. | The amount required in the year ending on 30th June, 2012, for Recurrent Expenditure on salaries and other expenses for the Dairy Development Authority | 4,260,000 |
| 122. | The amount required in the year ending on 30th June, 2012, for Recurrent Expenditure on salaries and other expenses for the Kampala Capital City Authority | 31,548,455 |
| 132. | The amount required in the year ending on 30th June, '2012, for Recurrent Expenditure on salaries, wages and other expenses of the Education Service Commission | 4,941,859 |
| 133. | The amount required in the year ending on 30th June, 2012, for Recurrent Expenditure on salaries, wages and other expenses of the Directorate of Public Prosecutions (DPP) | 11,664,708 |
| 134. | The amount required in the year ending on 30th June, 2012, for Recurrent Expenditure on salaries, wages and other expenses of the Health Service Commission | 2,630,026 |

PARLIAMENTARY LIBRARY P. O. Box 7178, KAMPALA * 07 OCT 2011 ACC. No: CALL No:

ł

Appropriation Act

SCHEDULE-continued

| 2011 |
|----------|
| |
| COLUMN 2 |

- - .

.

| | Column 1 | COLUMN 2 |
|-------------|--|------------------------|
| Vote No. | · · · · · · · · · · · · · · · · · · · | Supply |
| 136. | The amount required in the year ending on 30th June, 2012, for Recurrent Expenditure on salaries and other expenses of the Administration and General, of Makerere University | Shs.'000 46,289,073 |
| 137. | The amount required in the year ending on 30th June, 2012, for Recurrent Expenditure on salaries, wages and other expenses of the Central Administration, University Teaching Hospital, Science Education and Faculty of Medicine and Nursing of Mbarara University of Science and Technology | 8,373,538 |
| 138. | The amount required in the year ending on 30th June, 2012, for Recurrent Expenditure on salaries and other expenses of the Administration and General, of Makerere University Business School (MUBS) | 5,290,090 |
| 139. | The amount required in the year ending on 30th June, 2012, for Recurrent Expenditure on salaries, wages and other expenses of the Kyambogo University | 18,756,255 |
| 140. | The amount required in the year ending on 30th June, 2012, for Recurrent Expenditure on salaries and other expenses of the Uganda Management Institute | 425,449 |
| 141. | The amount required in the year ending on 30th June, 2012, for Recurrent Expenditure on salaries and other expenses of the Uganda Revenue Authority | 98,097,784 |
| 142. | The amount required in the year ending on 30th June, 2012, for Recurrent Expenditure on salaries, wages and other expenses of the National Agriculture Research Organisation (NARO) Headquarters, Agricultural Research Information Centre, Namulonge Agric. and Animal Production Research Institute, Fisheries Research Institute, Livestock Health Research Institute, Forestry Research Institute, Serere Agricultural and Animal Production Research Institute, Food Science Research Institute, Agricultural Engineering and Technology Research Institute, Coffee Research Centre Technology Generation and Technology Transfer | 25,301,922 |
| 143. | The amount required in the year ending on 30th June, 2012, for Recurrent Expenditure on salaries and other expenses of the Uganda Bureau of Statistics | 27,513,597 |
| 144. | The amount required in the year ending on 30th June, 2012, for Recurrent Expenditure on salaries and other expenses of Uganda Police Administration Services Department, Support Services Department, Technical Services Department, Criminal Investigation Services Department, Special Branch Services Department, Mobile Police Patrol Unit (MPPU), Local Defence Units (LDUs) and Anti- stock Theft Unit (ASTU) | 190,638,944 |

_

.

Appropriation Act

_.

- - -

_ ·

.

| | Column 1 | COLUMN 2 |
|---------------|--|-----------|
| Vote | | Supply |
| <u>No.</u> | | Shs.'000 |
| | The amount required in the year ending on 30th June, 2012, for Recurrent Expenditure on salaries and other expenses of the Prisons Headquarters, Prisons Industries, Prisons Farms, Prison Medical Services and Prison Regional Services The amount required in the year ending on 30th June, 2012, for Recurrent Expenditure on salaries and other expenses for the Public | 54,791,57 |
| | Service Commission | 3,635,77 |
| 147. | The amount required in the year ending on 30th June, 2012, for Recurrent Expenditure on salaries, wages and other expenses of the Local Governments Finance Commission | 4,122.09 |
| 148. | The amount required in the year ending on 30th June, 2012, for Recurrent Expenditure on salarics, wages and other expenses of the Judicial Service Commission | 2,166,65 |
| 1 49 . | The amount required in the year ending on 30th June, 2012, for Recurrent Expenditure on salaries and other expenses of the Administration and General for the expenses of the Gulu University | 11,149,75 |
| <u>,</u> 150. | The amount required in the year ending on 30th June, 2012, for Recurrent Expenditure on salaries and other expenses of the Administration and General for the expenses of the National Environment Management Authority (NEMA) | 5,075,97 |
| 151. | The amount required in the year ending on 30th June, 2012, for Recurrent Expenditure on salaries and other expenses of the Administration and General for the expenses of the Uganda Blood Transfusion Services | 4,433,97 |
| 152. | The amount required in the year ending on 30th June, 2012, for Recurrent Expenditure on salaries and other expenses of the Administration and General for the expenses of the National Agricultural Advisory Services Secretariat | 6,240,22 |
| 153. | The amount required in the year ending on 30th June, 2012, for Recurrent Expenditure on salaries and other expenses of the Administration and General for the expenses of the Public Procurement | 6,597,40 |
| 154. | The amount required in the year ending on 30th June, 2012, for Recurrent Expenditure on salaries and other expenses of the Administration and General for the expenses of the Uganda National | 0,577,40 |

Act

.

.

.

. _ . _ . .

.

.

SCHEDULE-continued

| | Column 1 | COLUMN 2 |
|-------------|---|------------|
| Vote No. | | Supply |
| 155. | The amount required in the year ending on 30th June, 2012, for Recurrent Expenditure on salaries and other expenses of the Administration and General for the expenses of the Cotton Development Organisation | Shs.'000 |
| 156. | The amount required in the year ending on 30th June, 2012, for Recurrent Expenditure on salaries and other expenses of the Administration and General for the expenses of the Uganda Land Commission | 543.877 |
| 157. | The amount required in the year ending on 30th June, 2012, for Recurrent Expenditure on salaries and other expenses of the Administration and General for the expenses of the National Forestry Authority | 200.000 |
| | The amount required in the year ending on 30th June, 2012, for Recurrent Expenditure on salaries and other expenses of the Administration and General for the expenses of the External Security Organisation | 9,275,270 |
| 160. | The amount required in the year ending on 30th June 2012, for Recurrent Expenditure on salaries and other expenses of the Administration and General for the expenses of the Uganda Coffee Development Authority | 1,150,500 |
| 161. | The amount required in the year ending on 30th June 2012, for Recurrent Expenditure on salaries and other expenses for Management, Medical Services and Common Services of Mulago Hospital Complex | 27,820,536 |
| 162. | The amount required in the year ending on 30th June, 2012, for Recurrent Expenditure on salaries and other expenses for Management of Butabika Hospital | 5,388,334 |
| 163. | The amount required in the year ending on 30th June, 2012, for Recurrent Expenditure on salaries, wages and other expenses of the Arua Referral Hospital | 2,995,997 |
| 64. | The amount required in the year ending on 30th June, 2012, for Recurrent Expenditure on salaries, wages and other expenses of the Fort Portal Referral Hospital | 2,571,999 |
| 65. | The amount required in the year ending on 30th June, 2012, for Recurrent Expenditure on salaries, wages and other expenses of the Gulu Referral Hospital | 2,820,027 |
| | The amount required in the year ending on 30th June, 2012, for Recurrent Expenditure on salaries, wages and other expenses of the Hoima Referral Hospital | 2,110,004 |
| | The amount required in the year ending on 30th June, 2012, for Recurrent Expenditure on salaries, wages and other expenses of the Jinja Referral Hospital | 3,814,000 |

.

. 7 -54

.

| | SCHEDULE-continued | |
|-------------|--|-----------|
| - | COLUMN 1 | COLUMN 2 |
| Vote No. | 4 gr# | Supply |
| | | Shs.'000 |
| ŀ68. | The amount required in the year ending on 30th June, 2012, for Recurrent Expenditure on salaries, wages and other expenses of the Kabale Referral Hospital | 2,182,005 |
| 169. | The amount required in the year ending on 30th June, 2012, for Recurrent Expenditure on salarics, wages and other expenses of the Masaka Referral Hospital | 2,780,005 |
| 170. | The amount required in the year ending on 30th June, 2012, for Recurrent Expenditure on salaries, wages and other expenses of the Mbale Referral Hospital | 3,755,000 |
| 171. | The amount required in the year ending on 30th June, 2012, for Recurrent Expenditure on salaries, wages and other expenses of the Soroti Referral Hospital | 2,546,001 |
| 172. | The amount required in the year ending on 30th June, 2012, for Recurrent Expenditure on salarics, wages and other expenses of the Lira Referral Hospital | 2,565,006 |
| 173. | The amount required in the year ending on 30th June, 2012, for Recurrent Expenditure on salaries, wages and other expenses of the Mbarara Referral Hospital | 3,714,000 |
| 174. | The amount required in the year ending on 30th June, 2012, for Recurrent Expenditure on salaries, wages and other expenses of the Mubende Referral Hospital | 1,986,003 |
| 175. | The amount required in the year ending on 30th June, 2012, for Recurrent Expenditure on salaries, wages and other expenses of the Moroto Referral Hospital | 1,958,000 |
| 201 | The amount required in the year ending on 30th June, 2012, for Recurrent Expenditure on salaries, wages and other expenses of the Uganda Mission at the United Nations, New York | 5,414,280 |
| 202. | The amount required in the year ending on 30th June, 2012, for Recurrent Expenditure on salaries, wages and other expenses of the Uganda High Commission in United Kingdom, London | 3,006,516 |
| 203. | The amount required in the year ending on 30th June, 2012, for Recurrent Expenditure on salaries, wages and other expenses of the Uganda High Commission in Canada, Ottawa | 2,319,286 |
| 204. | The amount required in the year ending on 30th June, 2012, for Recurrent Expenditure on salaries, wages and other expenses of the Uganda High Commission in India, New Delhi | 1,678,000 |
| 205. | The amount required in the year ending on 30th June, 2012, for Recurrent Expenditure on salaries, wages and other expenses of the Uganda Embassy in Egypt, Cairo | 1,118,000 |

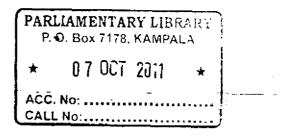
| | PARLIAMENTARY LIBRARY P. O. Box 7178, KAMPALA | | | | | |
|---|--|------------|---------|--------|---|--|
| | * | 070 | | 2011 | * | |
| l | ACC CALL | No: No: | • • • • | •••••• | | |
| | | | _ | | 2 | |

2011

SCHEDULE-continued

| | Column 1 | COLUMN 2 |
|-------------|---|-----------------------|
| Vote No. | | Supply |
| 206. | The amount required~in the year ending on 30th June, 2012, for Recurrent Expenditure on salaries, wages and other expenses of the Uganda High Commission in Kenya, Nairobi | Shs.'000 1,794,070 |
| 207. | The amount required in the year ending on 30th June, 2012, for Recurrent Expenditure on salaries, wages and other expenses of the Uganda High Commission in Tanzania, Dar-es-Salaam | 981.317 |
| 208. | The amount required in the year ending on 30th June, 2012, for Recurrent Expenditure on salaries, wages and other expenses of the Uganda High Commission in Nigeria, Abuja | 1 ,0 30,313 |
| 209. | The amount required in the year ending on 30th June, 2012, for Recurrent Expenditure on salaries, wages and other expenses of the Uganda High Commission in South Africa, Pretoria | 1,345,990 |
| 210. | The amount required in the year ending on 30th June, 2012; for Recurrent Expenditure on salaries, wages and other expenses the Uganda Embassy in United States of America, Washington | 3,210,751 |
| 211. | The amount required in the year ending on 30th June, 2012, for Recurrent Expenditure on salaries, wages and other expenses of the Uganda Embassy in Ethiopia, Addis Ababa | 1,518,696 |
| 212. | The amount required in the year ending on 30th June, 2012, for Recurrent Expenditure on salaries, wages and other expenses of the Uganda Embassy in China, Beijing | 2,015,281 |
| 213. | The amount required in the year ending on 30th June, 2012, for Recurrent Expenditure on salaries, wages and other expenses of the Uganda Embassy in Rwanda, Kigali | 1,561,063 |
| 214. | The amount required in the year ending on 30th June, 2012, for Recurrent Expenditure on salaries, wages and other expenses of the Uganda Embassy in Switzerland, Geneva | 2,904,000 |
| 215. | The amount required in the year ending on 30th June, 2012, for Recurrent Expenditure on salaries, wages and other expenses of the Uganda Embassy in Japan, Tokyo | 2,385,430 |
| 216. | The amount required in the year ending on 30th June, 2012, for Recurrent Expenditure on salaries, wages and other expenses of the Uganda Embassy in Libya, Tripoli | 1,296,583 |
| 217. | The amount required in the year ending on 30th June, 2012, for Recurrent Expenditure on salaries, wages and other expenses of the Uganda Embassy in Saudi Arabia, Riyadh | 1,179,000 |

Act



___ ropriation Act

_

4

2011

| | COLUMN 1 | COLUMN 2 |
|------|--|-----------|
| Vote | | Supply |
| No. | | Supply |
| | | Shs.'000 |
| 218. | The amount required in the year ending on 30th June, 2012, for | |
| | Recurrent Expenditure on salaries, wages and other expenses of the | 0.476.000 |
| | Uganda Embassy in Denmark, Copenhagen | 2,476,000 |
| 219. | The amount required in the year ending on 30th June, 2012, for | |
| | Recurrent Expenditure on salaries, wages and other expenses of the | |
| | Uganda Embassy in Belgium, Brussels | 2,834,336 |
| 220 | The amount required in the year ending on 30th June, 2012, for | |
| 220. | Recurrent Expenditure on salaries, wages and other expenses of the | |
| | Uganda Embassy in Italy, Rome | 3,102,279 |
| | ogaida Eliloassy in italy, Rome | |
| 221. | | |
| | Recurrent Expenditure on salaries, wages and other expenses of the | |
| | Uganda Embassy in DRC, Kinshasa | 1,442,000 |
| 223. | The amount required in the year ending on 30th June, 2012, for | |
| | Recurrent Expenditure on salaries, wages and other expenses of the | |
| | Uganda Embassy in Sudan, Khartoum | 1,348,000 |
| | | |
| 224. | | |
| | Recurrent Expenditure on salaries, wages and other expenses of the | 2,780,000 |
| | Uganda Embassy in France, Paris | 2,700,000 |
| 225. | | |
| | Recurrent Expenditure on salaries, wages and other expenses of the | 2,461,000 |
| | Uganda Embassy in Germany, Berlin | 2,401,000 |
| 226. | The amount required in the year ending on 30th June, 2012, for | |
| | Recurrent Expenditure on salaries, wages and other expenses of the | 1 222 000 |
| | Uganda Embassy in Iran, Teheran | 1,332,000 |
| 227. | The amount required in the year ending on 30th June, 2012, for | |
| | Recurrent Expenditure on salaries, wages and other expenses of the | 2,139,052 |
| | Uganda Embassy in Russia, Moscow | 2,139,032 |
| 228. | The amount required in the year ending on 30th June, 2012, for | |
| 220. | Recurrent Expenditure on salaries, wages and other expenses of the | |
| | Uganda Embassy in Australia, Canberra | 1,370,000 |
| | | · |
| 229. | | |
| | Recurrent Expenditure on salaries, wages and other expenses of the | |
| | Uganda Embassy in Southern Sudan, Juba | 1,278,793 |
| 230 | The amount required in the year ending on 30th June, 2012, for | |
| £90. | Recurrent Expenditure on salaries, wages and other expenses of the | |
| | Uganda Embassy in Abu Dhabi | 1,316,000 |

SCHEDULE-continued

2011


| | COLUMN 1 r | COLUMN 2 |
|---------------|--|--------------------|
| Vote No. | | Supply |
| 234. | The amount required in the year ending on 30th June, 2012, for Recurrent Expenditure on salaries, wages and other expenses of the Uganda Embassy in Bujumbura | Shs.'000 |
| 232. | The amount required in the year ending on 30th June, 2012, for Recurrent Expenditure on salaries, wages and other expenses of the Guangzhou Consulate in China | 1,200,000 |
| 233. | The amount required in the year ending on 30th June, 2012, for Recurrent Expenditure on salaries, wages and other expenses of the Mission in Ankara | 627,000 |
| 501. | The amount required in the year ending on 30th June, 2012, for Recurrent Expenditure on salaries, wages and other expenses for Delegated Services. Unconditional, Conditional and Equalisation Grants under Adjumani District | 7, 74 7,684 |
| 502. | The amount required in the year ending on 30th June, 2012, for Recurrent Expenditure on salaries, wages and other expenses for Delegated Services, Unconditional, Conditional and Equalisation Grants under Apac District | 14,069,482 |
| 503. | The amount required in the year ending on 30th June, 2012, for Recurrent Expenditure on salaries, wages and other expenses for Delegated Services, Unconditional, Conditional and Equalisation Grants, under Arua District | 27,500,964 |
| 504. | The amount required in the year ending on 30th June, 2012, for Recurrent Expenditure on salaries, wages and other expenses for Delegated Services, Unconditional, Conditional and Equalisation Grants under Bugiri District z_{μ} | 12,846,571 |
| 505. | The amount required in the year ending on 30th June, 2012, for Recurrent Expenditure on salaries, wages and other expenses for Delegated Services, Unconditional, Conditional and Equalisation Grants under Bundibugyo District | 9,465,148 |
| 506. | The amount required in the year ending on 30th June, 2012, for Recurrent Expenditure on salaries, wages and other expenses for Delegated Services, Unconditional, Conditional and Equalisation Grants under Bushenyi District | 10,502.731 |
| 5 0 7. | The amount required in the year ending on 30th June, 2012, for Recurrent Expenditure on salaries, wages and other expenses for Delegated Services, Unconditional and Conditional Grants under Busia District | 11,267,726 |
| 508. | The amount required in the year ending on 30th June, 2012, for Recurrent Expenditure on salaries, wages and other expenses for Delegated Services, Unconditional, Conditional and Equalisation Grants under Gulu District | 13,774,532 |

..

2011

SCHEDULE-continued

| | COLUMN 1 | COLUMN |
|-------------|---|-----------|
| Vote No. | | Supply |
| 509. | Recurrent Expenditure on salaries, wages and other expenses for | Shs.'000 |
| | Delegated Services, Unconditional, Conditional and Equalisation Grants under Hoima District | 11,457,7 |
| 510. | The amount required in the year ending on 30th June, 2012, for Recurrent Expenditure on salaries, wages and other expenses for Delegated Services, Unconditional and Conditional Grants under Iganga District | 20,163,5 |
| 511. | The amount required in the year ending on 30th June, 2012, for Recurrent Expenditure on salaries, wages and other expenses for Delegated Services, Unconditional, Conditional and Equalisation Grants under Jinja District | 15,957,6 |
| 512. | The amount required in the year ending on 30th June, 2012, for Recurrent Expenditure on salaries, wages and other expenses for Delegated Services, Unconditional and Conditional Grants under Kabale District | 26,830,1 |
| 513. | The amount required in the year ending on 30th June, 2012, for Recurrent Expenditure on salaries, wages and other expenses for Delegated Services, Unconditional, Conditional and Equalisation Grants inder Kabarole District | 16,904,6 |
| 514. | The amount required in the year ending on 30th June, 2012. for Recurrent Expenditure on salarics, wages and other expenses for Delegated Services, Unconditional and Conditional Transfers under Kaberamaido District | 7,872,3 |
| 515. | The amount required in the year ending on 30th June, 2012, for Recurrent Expenditure on salaries, wages and other expenses for Delegated Services, Unconditional, Conditional and Equalisation Grants under Kalangala District | 3,226,4 |
| 517. | The amount required in the year ending on 30th June, 2012, for Recurrent Expenditure on salaries, wages and other expenses for Delegated Services, Unconditional, Conditional and Equalisation Grants under Kamuli District | 18,658,13 |
| 518. | · · · · · · · · · · · · · · · · · · · | 11,256,46 |
| 519. | The amount required in the year ending on 30th June, 2012, for Recurrent Expenditure on salaries, wages and other expenses for Delegated Services, Unconditional and Conditional Transfers under | |
| | Kanungu District | 12,254,89 |



•

2011

| | SCHEDULE-continued | |
|-------------|---|-----------------------|
| | Column 1 | COLUMN 2 |
| Vote No. | | Supply |
| 520. | The amount required in the year ending on 30th June, 2012, for Recurrent Expenditure on salaries, wages and other expenses for Delegated Services, Unconditional and Conditional Grants under Kapchorwa District | 5hs.'000 7,166,035 |
| 521. | The amount required in the year ending on 30th June, 2012, for Recurrent Expenditure on salaries, wages and other expenses for Delegated Services, Unconditional and Conditional Grants under Kasese District | 24,862,231 |
| 522. | The amount required in the year ending on 30th June, 2012, for Recurrent Expenditure on salaries, wages and other expenses for Delegated Services, Unconditional, Conditional and Equalisation Grants under Katakwi District | 7,415,940 |
| 523. | The amount required in the year ending on 30th June, 2012, for Recurrent Expenditure on salaries, wages and other expenses for Delegated Services, Unconditional and Conditional Transfers under Kayunga District | 14,483,692 |
| 524. | The amount required in the year ending on 30th June, 2012, for Recurrent Expenditure on salaries, wages and other expenses for Delegated Services, Unconditional, Conditional and Equalisation Grants under Kibale District | 18,207,529 |
| 525. | The amount required in the year ending on 30th June, 2012, for Recurrent Expenditure on salaries, wages and other expenses for Delegated Services, Unconditional, Conditional and Equalisation Grants under Kiboga District | 7,694,901 |
| 526. | The amount required in the year ending on 30th June, 2012, for Recurrent Expenditure on salaries, wages and other expenses for Delegated Services, Unconditional and Conditional Grants under Kisoro District | 13,543,858 |
| 527. | The amount required in the year ending on 30th June, 2012, for Recurrent Expenditure on salaries, wages and other expenses for Delegated Services, Unconditional and Conditional Grants under Kitgum District | 11,366,919 |
| 528. | The amount required in the year ending on 30th June, 2012, for Recurrent Expenditure on salaries, wages and other expenses for Delegated Services; Unconditional, Conditional and Equalisation Grants under Kotido District | 4,129,954 |

Act

· · _ · ·

.

SCHEDULE-continued

2011

COLUMN 2 COLUMN 1 Supply Vote No. Shs.'000 529. The amount required in the year ending on 30th June, 2012, for Recurrent Expenditure on salaries, wages and other expenses for Delegated Services, Unconditional, Conditional and Equalisation 9,498,730 Grants under Kumi District ... 530. The amount required in the year ending on 30th June, 2012, for Recurrent Expenditure on salaries, wages and other expenses for Delegated Services, Unconditional and Conditional Transfers under Kyenjojo District 11,294,214 531. The amount required in the year ending on 30th June, 2012, for Recurrent Expenditure on salaries, wages and other expenses for Delegated Services, Unconditional, Conditional and Equalisation 14,639,926 Grants under Lira District . . . 532. The amount required in the year ending on 30th June, 2012, for Recurrent Expenditure on salaries, wages and other expenses for Delegated Services, Unconditional and Conditional Grants under 22,215,984 Luwero District 533. The amount required in the year ending on 30th June, 2012, for Recurrent Expenditure on salaries, wages and other expenses for Delegated Services, Unconditional and Conditional Grants under 9,577,783 Masaka District 534. The amount required in the year ending on 30th June, 2012, for Recurrent Expenditure on salaries, wages and other expenses for Delegated Services, Unconditional, Conditional and Equalisation 8,162,159 Grants under Masindi District ... 535. The amount required in the year ending on 30th June, 2012, for Recurrent Expenditure on salaries, wages and other expenses for Delegated Services, Unconditional and Conditional Transfers under 13,079,135 Mayuge District . . . 536. The amount required in the year ending on 30th June, 2012, for Recurrent Expenditure on salaries, wages and other expenses for Delegated Services, Unconditional, Conditional and Equalisation 15,706,050 Grants under Mbale District 537. The amount required in the year ending on 30th June, 2012, for Recurrent Expenditure on salaries, wages and other expenses for Delegated Services, Unconditional, Conditional and Equalisation 17.320.330 Grants under Mbarara District

2011

SCHEDULE-continued

| | Column 1 | COLUMN 2 |
|-------------|---|-----------------------|
| Vote No. | | Supply |
| 538. | The amount required in the year ending on 30th June, 2012, for Recurrent Expenditure on salaries, wages and other expenses for Delegated Services, Unconditional, Conditional and Equalisation Grants under Moroto District | Shs.'000 3,490,082 |
| 539. | The amount required in the year ending on 30th June, 2012, for Recurrent Expenditure on salaries, wages and other expenses for Delegated Services, Unconditional and Conditional Grants under Moyo District | 8,491,409 |
| 540. | The amount required in the year ending on 30th June, 2012, for Recurrent Expenditure on salaries, wages and other expenses for Delegated Services, Unconditional and Conditional Grants under Mpigi District | 10,148,958 |
| 541. | The amount required in the year ending on 30th June, 2012, for Recurrent Expenditure on salaries, wages and other expenses for Delegated Services, Unconditional and Conditional Transfers under Mubende District | 16,102,831 |
| 542. | The amount required in the year ending on 30th June, 2012, for Recurrent Expenditure on salaries, wages and other expenses for Delegated Services, Unconditional, Conditional and Equalisation Grants under Mukono District | 16,212,161 |
| 543. | The amount required in the year ending on 30th June, 2012, for Recurrent Expenditure on salaries, wages and other expenses for Delegated Services, Unconditional and Conditional Transfers under Nakapiripirit District | 5,117,321 |
| 544. | The amount required in the year ending on 30th June, 2012, for Recurrent Expenditure on salaries, wages and other expenses for Delegated Services, Unconditional, Conditional and Equalisation Grants under Nakasongola District | 10,068,211 |
| 545. | The amount required in the year ending on 30th June, 2012, for Recurrent Expenditure on salaries, wages and other expenses for Delegated Services, Unconditional, Conditional and Equalisation Grants under Nebbi District | 13,989,877 |
| 546. | The amount required in the year ending on 30th June, 2012, for Recurrent Expenditure on salaries, wages and other expenses for Delegated Services, Unconditional, Conditional and Equalisation Grants under Ntungamo District | 20,127,677 |

.

Act

.

2

2011

SCHEDULE-continued COLUMN 2 COLUMN 1 --# Vote Supply <u>No.</u> Shs.'000 547. The amount required in the year ending on -30th-June, 2012, for Recurrent Expenditure on salaries, wages and other expenses for Delegated Services, Unconditional and Conditional Transfers under 7,648,676 Pader District The amount required in the year ending on 30th June, 2012, for 548. Recurrent Expenditure on salaries, wages and other expenses for Delegated Services, Unconditional, Conditional and Equalisation 13,706,741 Grants under Pallisa District . . . 549. The amount required in the year ending on 30th June, 2012, for Recurrent Expenditure on salaries, wages and other expenses for Delegated Services, Unconditional, Conditional and Equalisation Grants under Rakai District 23,501,503 . . . 550. The amount required in the year ending on 30th June, 2012, for Recurrent Expenditure on salaries, wages and other expenses for Delegated Services, Unconditional and Conditional Grants under Rukungiri District 15,386,188 الحيثية. معادية حي 551. The amount required in the year ending on 30th June, 2012, for Recurrent Expenditure on salaries, wages and other expenses for Delegated Services, Unconditional, Conditional and Equalisation Grants under Sembabule District ... · 11,908,730 552. The amount required in the year ending on 30th June, 2012, for Recurrent Expenditure on salaries, wages and other expenses for Delegated Services, Unconditional and Conditional Transfers under Sironko District 11,731,371 553. The amount required in the year ending on 30th June, 2012, for Recurrent Expenditure on salaries, wages and other expenses for Delegated Services, Unconditional, Conditional and Equalisation Grants under Sonoti District 8,608,743 ÷ 554. The amount required in the year ending on 30th June, 2012, for Recurrent Expenditure on salaries, wages and other expenses for Delegated Services, Unconditional, Conditional and Equalisation Grants under Tororo District ... 18.338.716 555. The amount required in the year ending on 30th June, 2012, for Recurrent Expenditure on salaries, wages and other expenses for Delegated Services, Unconditional and Conditional Transfers under - 200 Wakiso District 🦂 30,404,171 . . . -- **

Act

\$.

Appropriation Act

SCHEDULE-continued

COLUMN 1

2011

COLUMN 2

6,341,131

Supply Vote 🚟 No. 🚅 Shs.'000 1.20 556. The amount required in the year ending on 30th June, 2012, for Recurrent Expenditure on salaries, wages and other expenses for 11 Delegated Services, Unconditional and Conditional Transfers under Yumbe District 12,482,152 557. The amount required in the year ending on 30th June, 2012, for Recurrent Expenditure on salaries, wages and other expenses for Delegated Services, Unconditional and Conditional Transfers under 9,475,324 ¥Butaleja District 558. The amount required in the year ending on 30th June, 2012, for Recurrent Expenditure on salaries, wages and other expenses for Delegated Services, Unconditional and Conditional Transfers under 10,721,033 Ibanda District . . . 559. The amount required in the year ending on 30th June, 2012, for Recurrent Expenditure on salaries, wages and other expenses for Delegated Services, Unconditional and Conditional Transfers under Kaabong District . . . 5,886,776 . . . 560. The amount required in the year ending on 30th June, 2012, for Recurrent Expenditure on salaries, wages and other expenses for The Delegated Services, Unconditional and Conditional Transfers under 13,754,118 -- *-* Isingiro District 561. The amount required in the year ending on 30th June, 2012, for Recurrent Expenditure on salaries, wages and other expenses for Delegated Services, Unconditional and Conditional Transfers under 8,729,098 Kaliro District 562. The amount required in the year ending on 30th June, 2012, for Recurrent Expenditure on salaries, wages and other expenses for Delegated Services, Unconditional and Conditional Transfers under 10,326,705 Kiruhura District • • • , and a second sec 563. The amount required in the year ending on 30th June, 2012, for Recurrent Expenditure on salaries, wages and other expenses for Delegated Services, Unconditional and Conditional Transfers under 7,007,100 Koboko District 564. The amount required in the year ending on 30th June, 2012, for Recurrent Expenditure on salaries, wages and other expenses for · ____

Delegated Services, Unconditional and Conditional Transfers under

. . .

...

. . .

...

Amolatar District

| | Социми 1 | COLUMN 2 |
|------------|---|------------|
| Vote | | Supply |
| <u>No.</u> | | Shs: 000 |
| 565. | The amount required in the year ending on 30th June, 2012, for Recurrent Expenditure on salaries, wages and other expenses for Delegated Services. Unconditional and Conditional Transfers under Amuria District | 9.651,172 |
| 566. | The amount required in the year ending on 30th June, 2012, for Recurrent Expenditure on salaries, wages and other expenses for Delegated Services, Unconditional and Conditional Transfers under Manafwa District | 15,444,913 |
| 567. | The amount required in the year ending on 30th June, 2012, for Recurrent Expenditure on salaries, wages and other expenses for Delegated Services, Unconditional and Conditional Transfers under Bukwo District | 5,300,868 |
| 568. | The amount required in the year ending on 30th June, 2012, for Recurrent Expenditure on salaries, wages and other expenses for Delegated Services, Unconditional and Conditional Transfers under Mityana District | 13,300,950 |
| 569. | The amount required in the year ending on 30th June, 2012, for Recurrent Expenditure on salaries, wages and other expenses for Delegated Services, Unconditional and Conditional Transfers under Nakaseke District | 9,844,60 |
| 570. | | 6,035,88 |
| 571. | The amount required in the year ending on 30th June, 2012, for Recurrent Expenditure on salaries, wages and other expenses for Delegated Services, Unconditional and Conditional Transfers under Budaka District | 8,003,54 |
| 572. | The amount required in the year ending on 30th June, 2012, for Recurrent Expenditure on salaries, wages and other expenses for Delegated Services, Unconditional and Conditional Transfers under Oyam District | 12,965,48 |
| 573. | , | 5,730,82 |

Act

.

.

.

Act

Appropriation Act

2011

SCHEDULE-continued 2 COLUMN 1 COLUMN 2 Vote Supply . W ; <u>No</u>. Shs.'000 وجي 574. The amount required in the year ending on 30th June, 2012, for Recurrent Expenditure on salaries, wages and other expenses for Delegated Services, Unconditional and Conditional Transfers under 8,702,790 Namutumba District . . . ** 2 575. The amount required in the year ending on 30th June, 2012, for Recurrent Expenditure on salaries, wages and other expenses for Delegated Services, Unconditional and Conditional Transfers under 7,198,473 Dokolo District 576. The amount required in the year ending on 30th June, 2012, for Recurrent Expenditure on salaries, wages and other expenses for Delegated Services, Unconditional and Conditional Transfers under 3,786,059 Buliisa District 577. The amount required in the year ending on 30th June, 2012, for Recurrent Expenditure on salaries, wages and other expenses for Delegated Services, Unconditional and Conditional Transfers under 8,389,037 Maracha District 578. The amount required in the year ending on 30th June, 2012, for Recurrent Expenditure on salaries, wages and other expenses for Delegated Services, Unconditional and Conditional Transfers under 8,956,237 Bukedea District <u>. . . .</u> 579. The amount required in the year ending on 30th June, 2012, for Recurrent Expenditure on salaries, wages and other expenses for Delegated Services, Unconditional and Conditional Transfers under Bududa District 7,843,446 580. The amount required in the year ending on 30th June, 2012, for Recurrent Expenditure on salaries, wages and other expenses for Delegated Services, Unconditional and Conditional Transfers under Lyantonde District ... 4,762,534 581. The amount required in the year ending on 30th June, 2012, for Recurrent Expenditure on salaries, wages and other expenses for Delegated Services, Unconditional and Conditional Transfers under Amudat District 2,156,628 نجة مر 582. The amount required in the year ending on 30th June, 2012, for Recurrent Expenditure on salaries, wages and other expenses for Delegated Services, Unconditional and Conditional Transfers under Buikwe District 14,131,706

| PARI P. 0 | | KAMPA | LARY |
|--------------|---------|-------|------|
| * | 0 7 OCT | 2011 | ¥ |
| | No: | | |

2011

.

-.

SCHEDULE-continued

| | COLUMN 1 | COLUMN 2 |
|-------------|--|-----------|
| Vote No. | | Supply |
| | The amount required in the year ending on 30th June, 2012, for Recurrent Expenditure on salaries, wages and other expenses for Delegated Services, Unconditional and Conditional Transfers under | Shs.'000 |
| | Buyende District | 7,870,257 |
| 584. | The amount required in the year ending on 30th June, 2012, for Recurrent Expenditure on salaries, wages and other expenses for Delegated Services, Unconditional and Conditional Transfers under Kyegegwa District | 5,376,835 |
| 585. | The amount required in the year ending on 30th June, 2012, for Recurrent Expenditure on salaries, wages and other expenses for Delegated Services, Unconditional and Conditional Transfers under Lamwo District | 5,703,761 |
| 586. | The amount required in the year ending on 30th June, 2012, for Recurrent Expenditure on salaries, wages and other expenses for Delegated Services, Unconditional and Conditional Transfers under Otuke Districtt | 5,227,981 |
| 587. | The amount required in the year ending on 30th June, 2012, for Recurrent Expenditure on salaries, wages and other expenses for Delegated Services, Unconditional and Conditional Transfers under Zombo District | 7,947,591 |
| 588. | The amount required in the year ending on 30th June, 2012, for Recurrent Expenditure on salaries, wages and other expenses for Delegated Services, Unconditional and Conditional Transfers under Alebtong District | 7,390,319 |
| 589. | The amount required in the year ending on 30th June, 2012, for Recurrent Expenditure on salaries, wages and other expenses for Delegated Services, Unconditional and Conditional Transfers under Bulambuli District | 6,408,362 |
| 590. | The amount required in the year ending on 30th June, 2012, for Recurrent Expenditure on salaries, wages and other expenses for Delegated Services, Unconditional and Conditional Transfers under Buvuma District | 2,455,842 |
| 591. | The amount _k required in the year ending on 30th June, 2012, for Recurrent Expenditure on salaries, wages and other expenses for Delegated Services, Unconditional and Conditional Transfers under | |
| | Gomba District | 6,410,968 |

Act

·· ·

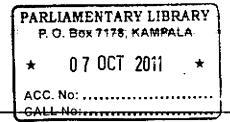
•

-

- ·

Appropriation Act

| | Column 1 | COLUMN 2 |
|------|--|---------------------------|
| Vote | | Supply |
| No. | | Shs.'000 |
| 592. | The amount required in the year ending on 30th June, 2012, for Recurrent Expenditure on salaries, wages and other expenses for Delegated Services, Unconditional and Conditional Transfers under Kiryandongo District | 8,029,76 |
| 593. | The amount required in the year ending on 30th June, 2012, for Recurrent Expenditure on salaries, wages and other expenses for Delegated Services, Unconditional and Conditional Transfers under Luuka District | 9,054,72 |
| 594. | The amount required in the year ending on 30th June, 2012, for Recurrent Expenditure on salaries, wages and other expenses for Delegated Services, Unconditional and Conditional Transfers under Namayingo District | 6,075,69 |
| 595. | The amount required in the year ending on 30th June, 2012, for Recurrent Expenditure on salaries, wages and other expenses for Delegated Services, Unconditional and Conditional Transfers under Ntoroko District | 3,72 0 ,08 |
| 596. | The amount required in the year ending on 30th June, 2012, for Recurrent Expenditure on salaries, wages and other expenses for Delegated Services, Unconditional and Conditional Transfers under Serere District | 8 ,7 99 ,16 |
| 597. | The amount required in the year ending on 30th June, 2012, for Recurrent Expenditure on salaries, wages and other expenses for Delegated Services, Unconditional and Conditional Transfers under Kyankwanzi District | 6,778,63 |
| 598. | The amount required in the year ending on 30th June, 2012, for Recurrent Expenditure on salaries, wages and other expenses for Delegated Services, Unconditional and Conditional Transfers under Kalungu District | 8,904, 0 8 |
| 599. | The amount required in the year ending on 30th June, 2012, for Recurrent Expenditure on salaries, wages and other expenses for Delegated Services, Unconditional and Conditional Transfers under Lwengo District | 9,839,05 |
| 600. | Recurrent Expenditure on salaries, wages and other expenses for Delegated Services, Unconditional and Conditional Transfers under | 6,432,80 |
| 600. | Recurrent Expenditure on salaries, wages and other expenses for | 6 |



•

SCHEDULE-continued

| | COLUMN 1 | COLUMN 2 |
|-------------|--|------------|
| Vote No. | · · · · · · · · · · · · · · · · · · · | Supply |
| 601. | The amount required in the year ending on 30th June, 2012, for Recurrent Expenditure on salaries, wages and other expenses for Delegated Services, Unconditional and Conditional Transfers under Mitooma District | Shs.'000 |
| 602. | | 4,736,460 |
| 603. | The amount required in the year ending on 30th June, 2012, for Recurrent Expenditure on salaries, wages and other expenses for Delegated Services, Unconditional and Conditional Transfers under Ngora District | 6,985,598 |
| 604. | The amount required in the year ending on 30th June, 2012, for Recurrent Expenditure on salaries, wages and other expenses for Delegated Services, Unconditional and Conditional Transfers under Napak District | 4,005,846 |
| 605. | The amount required in the year ending on 30th June, 2012, for Recurrent Expenditure on salaries, wages and other expenses for Delegated Services, Unconditional and Conditional Transfers under Kibuku District | 6,920,736 |
| 606. | The amount required in the year ending on 30th June, 2012, for Recurrent Expenditure on salaries, wages and other expenses for Delegated Services, Unconditional and Conditional Transfers) under Nwoya District | 4,578,509 |
| 607. | The amount required in the year ending on 30th June, 2012, for Recurrent Expenditure on salarics, wages and other expenses for Delegated Services, Unconditional and Conditional Transfers under Kole District | 7,593,031 |
| 608. | The amount required in the year ending on 30th June, 2012, for Recurrent Expenditure on salaries, wages and other expenses for Delegated Services, Unconditional and Conditional Transfers under Butambala District | 7,512,905 |
| 609. | The amount required in the year ending on 30th June, 2012, for Recurrent Expenditure on salarics, wages and other expenses for Delegated Services, Unconditional and Conditional Transfers under Sheema District | 11,969,170 |

Act

.

.

2011

None Linear

| | SCHEDULE-continued | |
|-------------|---|-----------|
| | COLUMN 1 | COLUMN 2 |
| Vote No. | | Supply |
| 610. | Recurrent Expenditure on salaries, wages and other expenses for Delegated Services, Unconditional and Conditional Transfers under | Shs.'000 |
| | Buhweju District | 4,279,242 |
| 611. | The amount required in the year ending on 30th June, 2012, for Recurrent Expenditure on salaries, wages and other expenses for Delegated Services, Unconditional and Conditional Transfers under Agago District | 8,778,884 |
| 612. | The amount required in the year ending on 30th June, 2012, for Recurrent Expenditure on salaries, wages and other expenses for Delegated Services, Unconditional and Conditional Transfers under | |
| | Kween District | 4,517,258 |
| 751. | The amount required in the year ending on 30th June, 2012, for Unconditional and Conditional Grants for Arua Municipal Council | 3,593,131 |
| 752. | The amount required in the year ending on 30th June, 2012, for Unconditional and Conditional Grants for Entebbe Municipal Council | 4,169,865 |
| 753. | The amount required in the year ending on 30th June, 2012, for Unconditional, Conditional and Equalisation Grants for Fort Portal Municipal Council | 3,959,387 |
| 754. | The amount required in the year ending on 30th June, 2012, for Unconditional, Conditional and Equalisation Grants for Gulu Municipal Council | 7,062,220 |
| 755. | The amount required in the year ending on 30th June, 2012, for Unconditional and Conditional Grants for Jinja Municipal Council | 5,702,449 |
| 757. | The amount required in the year ending on 30th June, 2012, for Unconditional and Conditional Grants for Kabale Municipal Council | 4,415,291 |
| 758. | The amount required in the year ending on 30th June, 2012, for Unconditional, Conditional and Equalisation Grants for Lira | |
| 759. | Municipal Council | 4,127,986 |
| ,,,, | Unconditional and Conditional Grants for Masaka Municipal Council | 3,550,894 |
| 760. | The amount required in the year ending on 30th June, 2012, for Unconditional and Conditional Grants for Mbale Municipal Council | 6,055,283 |
| 761. | The amount required in the year ending on 30th June, 2012, for Unconditional and Conditional Grants for Mbarara Municipal Council | 5,522,189 |

-

.

-

.

PARLIAMENTARY LIBRARY P. O. Box 7178, KAMPALA * 07 OCT 2011 * ACC. No: CALL No:

Ę

- ד

- .

¢

_ T-

| - | COLUMN 1 | COLUMN 2 |
|------------|--|------------------|
| Vote | | Supply |
| <u>No.</u> | | Shs.'000 |
| 762 | -The amount required in the year ending on 30th June, 2012, for Unconditional and Conditional Grants for Moroto Municipal Council | 1,440,29 |
| | The amount required in the year ending on 30th June, 2012, for Unconditional, Conditional and Equalisation Grants for Soroti Municipal Council | 4,148,70 |
| - | | 4,140,70 |
| 764. | The amount required in the year ending on 30th June, 2012, for Unconditional, Conditional and Equalisation Grants for Tororo | 4 • |
| • 0 | Municipal Council | 3,501,15 |
| 770. | The amount required in the year ending on 30th June, 2012. for | |
| | Unconditional, Conditional and Equalisation Grants for Kasese | 1 |
| | Municipal Council | 4,081,26 |
| 771. | The amount required in the year ending on 30th June, 2012, for Unconditional, Conditional and Equalisation Grants for Hoima | = |
| 4 | Municipal Council | 4,336,89 |
| 772. | The amount required in the year ending on 30th June, 2012, for Unconditional, Conditional and Equalisation Grants for Mukono | 6 1 1 7 7 1 |
| | Municipal Council | 5,117,31 |
| 773. | The amount required in the year ending on 30th June, 2012, for Unconditional, Conditional and Equalisation Grants for Iganga | |
| | Municipal Council | 3,99 9,35 |
| 774. | The amount required in the year ending on 30th June, 2012, for Unconditional, Conditional and Equalisation Grants for Masindi | ₩≓- |
| <u></u> | Municipal Council | 3,900,6 |
| 775. | The amount required in the year ending on 30th June, 2012, for Unconditional, Conditional and Equalisation Grants for Ntungamo | |
| <u> </u> | Municipal Council | <u></u> |
| 776. | The amount required in the year ending on 30th June, 2012. for | |
| | Unconditional, Conditional and Equalisation Grants for Busia Municipal Council | 2,111,95 |
| - | The amount required in the uner anding on 20th June 2012 for | |
| 111 | The amount required in the year ending on 30th June, 2012, for Unconditional, Conditional and Equalisation Grants for Bushenyi - Ishaka Municipal Council | 3,579,98 |
| | | 5,517,90 |
| 778. | The amount required in the year ending on 30th June, 2012, for | |
| | Unconditional, Conditional and Equalisation Grants for Rukungiri | 3,177,61 |

_ ` · ·

Act

- - - -

-

.

-

.

DEVELOPMENT EXPENDITURE

.

| | DEVELOPMENT EXPENDITURE | |
|-----|--|---------------|
| 001 | Office of the President | 16,379,570 |
| 002 | State House | 8,880,079 |
| 003 | Office of the Prime Minister | 164,947,045 |
| 004 | Ministry of Defence | 452,736,205 |
| 005 | Ministry of Public Service | 4,972,735 |
| 006 | Ministry of Foreign Affairs | 928,591 |
| 007 | Ministry of Justice and Constitutional Affairs | 26,243,676 |
| 008 | Ministry of Finance, Planning & Economic Dev. | 264,485,204 |
| 009 | Ministry of Internal Affairs | 2,167,629 |
| 010 | Ministry of Agriculture, Animal Industry & Fisheries | 108,938,636 |
| 011 | Ministry of Local Government | 188,708,259 |
| 012 | Ministry of Lands, Housing & Urban Development | 8,296,997 |
| 012 | Ministry of Education and Sports | 215,593,251 |
| 014 | Ministry of Health | 188,416,129 |
| 015 | Ministry of Trade, Industry and Cooperatives | 13,305,201 |
| 015 | Ministry of Works and Transport | 104,087,161 |
| 017 | Ministry of Energy and Mineral Development | 1,539,130,930 |
| 017 | Ministry of Gender, Labour and Social Development | 10,945,710 |
| 019 | Ministry of Water and Environment | 192,693,210 |
| 020 | Ministry of Information & Communications Tech. | 11,950,288 |
| 020 | Ministry of East African Community Affairs | 280,000 |
| 021 | Ministry of Tourism, Wildlife and Antiquities | 5,968,750 |
| 101 | Judiciary | 9,334,840 |
| 102 | Electoral Commission | 445,880 |
| 102 | Inspectorate of Government (IG) | 4,578,629 |
| 103 | Parliamentary Commission | 8,966,232 |
| 105 | Law Reform Commission | 134,292 |
| 105 | Uganda Human Rights Commission | 3,789,357 |
| 107 | Uganda AIDS Commission | 227,800 |
| 108 | National Planning Authority | 2,793,916 |
| 109 | Law Development Centre | 1,300,000 |
| 110 | Uganda Industrial Research Institute | 8,230,000 |
| 111 | Busitema University | 1,577,521 |
| 112 | Directorate of Ethics and Integrity | 2,210,596 |
| 113 | Uganda National Road Authority | 809,235,729 |
| 114 | Uganda Cancer Institute | 3,100,000 |
| 115 | Uganda Heart Institute | 1,500,000 |
| 117 | Uganda Tourism Board | 324,918 |
| 120 | National Citizenship and Immigration Control | 90,614,900 |
| 122 | Kampala Capital City Authority | 54,753,499 |
| 131 | Auditor General | 1,560,478 |
| 132 | Education Service Commission | 1,796,020 |
| 133 | Directorate of Public Prosecutions | 997,706 |
| 134 | Health Service Commission | 346,799 |
| 136 | Makerere University | 22,601,685 |
| 137 | Mbarara University of Science and Technology | 4,298,769 |
| | | |

Act

- --- .

٠

Act

.....

| 138 | Makerere University Business School | 2,800,000 |
|------------|--|------------|
| 130 | Kyambogo University | 422,845 |
| 140 | Uganda Management Institute | 1,500,000 |
| 140 | Uganda Revenue Authority | 18,174,718 |
| 142 | National Agricultural Research Organisation | 88,661,712 |
| 142 | Uganda Bureau of Statistics | 24,751,755 |
| 144 | Uganda Police Force | 49,678,636 |
| 144 | Uganda Prisons | 11,415,430 |
| 145 | Public Service Commission | 711,791 |
| 140 | Local Government Finance Commission | 3,364,058 |
| 147 | Judicial Service Commission | 139,819 |
| 140 | Gulu University | 1,150,100 |
| 149 | National Environment Management Authority | 6,292,250 |
| 150 | Uganda Blood Transfusion Service (UBTS) | 400,000 |
| 151 | NAADS Secretariat | 48,116,463 |
| 152 | Public Procurement and Disposal of Public Assets Authority | 384,000 |
| 155 | Uganda National Bureau of Standards | 2,994,000 |
| 154 | Uganda Land Commission | 12,717,500 |
| 150 | National Forestry Authority | 8,083,505 |
| 159 | External Security Organisation . | 442,000 |
| 161 | Mulago Hospital Complex | 23,220,000 |
| 162 | Butabika Hospital | 27,182,041 |
| 162 | Arua Referral Hospital | 900,000 |
| 164 | Fort Portal Referral Hospital | 3,370,000 |
| 165 | Gulu Referral Hospital | 500,000 |
| 166 | Hoima Referral Hospital | 2,400,000 |
| 167 | Jinja Referral Hospital | 1,730,000 |
| 168 | Kabale Referral Hospital | 800,000 |
| 169 | Masaka Referral Hospital | 1,710,000 |
| 170 | Mbale Referral Hospital | 2,040,000 |
| 171 | Soroti Referral Hospital | 700,000 |
| 172 | Lira Referrat Hospital | 1,600,000 |
| 173 | Mbarara Referral Hospital | 1,000,000 |
| 175 | Mubende Referral Hospital | 150,000 |
| 174 | Moroto Referral Hospital | 150,000 |
| 201 | Ugandan Mission at the United Nations, New York | 3,700,000 |
| 201 | Uganda High Commission in Kenya, Nairobi | 600,000 |
| 208 | Uganda High Commission in Nigeria, Abuja | 70,000 |
| - | Uganda Embassy in Ethiopia, Addis Ababa | 1,100,200 |
| 211 213 | Uganda Embassy in Rwanda, Kigali | 780,000 |
| 213 | Uganda Embassy in Rwanda, Kigan Uganda Embassy in Denmark, Copenhagen | 504,000 |
| | | 180,000 |
| 223 | Uganda Embassy in Sudan, Khartoum | 170,000 |
| 225 | Uganda Embassy in Germany, Berlin Uganda Embassy in Teheran | 90,000 |
| 226 229 | Uganda Embassy in Juba | 100,000 |
| | | 100,000 |

2011

| 232 | Guangzhou Consulate in China | 200,000 |
|----------------------|--|-------------------------------------|
| 501 | Adjumani District | 6,274,763 |
| 502 | Apac District | 6,136,724 |
| 503 | Arua District | 9,974,355 |
| 504 | Bugiri District | 3,825,706- |
| 505 | -Bundibugyo District | 3,342,668 |
| 506 | Bushenyi District | 2,388,214 |
| 507 | Busia District | 2,704,617 |
| 508 | Gulu District | 10,245,997 |
| 509 510 | Hoima District | t ^{,,,,,,,} 3,185,908 |
| | Iganga District | 3,261,034 |
| °° 511 | Jinja District | • 2,997,682 |
| 512 | Kabale District | 4,192,856 |
| 513 | Kabarole District | 3,883,269 |
| 514 | Kaberamaido District | 3,340,394 |
| 515 | Kalangala District | 2,437,424 |
| 517 | Kamuli District | 3,198,214 |
| 🛬 518 | Kamwenge District | 2,957,225 |
| 519 | Kanungu District | 2,798,730 |
| 520 | Kamwenge District Kanungu District Kapchorwa District Kasese District Katakwi District | 2,354,655 4,732,029 3,155,937 |
| <u>-</u> 521 | Kasese District | 4,732,029 |
| <u>522</u> | Katakwi District | 3,155,937 |
| 523 | Kayunga District | = 2,751,063 |
| <u>*1</u> 524 | Kibale District | 4,723,864 |
| <u>-</u> 525 | Kiboga District | 1,839,256 |
| <u>2</u> 526 | Kisoro District | 2,987,724 |
| \$527 | Kitgum District | 6,191,301 |
| £528 | Kotido District | 5,442,810 |
| 529 | Kumi District | 3,124,937 |
| ± 530 | Kyenjonjo District | 2,860,086 |
| <u>幸</u> 530 臺531 | Lira District | 7,117,686 |
| 532 533 | Lira District Luwero District | 3,034,180 |
| 533 | Masaka District | 2,030,856 |
| ≣533 ≣534 ©535 | Masindi District | 3,609,821 |
| C 535 | Mayuge District | 4,035,843 |
| - 536 | Mbale District | 6,364,831 |
| 537 | Mbarara District | 3,019,577 |
| 538 | Moroto District | 3,238,264 |
| . 539 | Moyo District | 3,705,172 |
| 540 | Mpigi District | 2,344,927 |
| 541 | Mubende District | 4,325,477 |
| 542 | Mukono District | 4,231,868 |
| 543 | Nakapiripiriti District | 3,688,974 |
| 544 | Nakasongola District | 2,023,402 |
| 545 | Nebbi District | 4,986,434 |
| | | r · · |

2011

.

| 546 Nungamo District 3,251,880 547 Pader District 4,045,811 548 Pallisa District 4,046,891 549 Rakai District 2,229,112 551 Sembabule District 2,422,742 552 Sironko District 2,659,968 554 Tororo District 5,439,805 555 Wakiso District 5,439,805 556 Yumbe District 5,196,836 557 Butaleja District 2,450,316 558 Ibanda District 2,450,316 558 Ibanda District 2,450,316 559 Kaabong District 3,743,293 561 Kairon District 3,218,004 563 Koboko District 3,218,004 564 Amoistar District 3,218,004 565 Maria District 2,597,604 566 Manafwa District 2,513,322 567 Bukwo District 2,513,322 570 Amura District 2,513,322 571 Budika District 2,327,956 575 Ausacke District 2,315,169 576 Bukwo District 2,257,479 571 Maracha District 2,259,485 577 <th></th> <th></th> <th></th> | | | |
|--|-----|--------------------|-----------|
| 548 Pallisa District 6,363,819 549 Rakai District 4,046,891 550 Rukungiri-District 2,422,724 551 Scrobabule District 2,659,968 554 Toro District 2,659,968 555 Wakiso District 5,439,805 556 Yumbe District 5,439,805 557 Butaleja District 5,439,805 558 Wakiso District 5,439,805 559 Kaabong District 2,452,836 558 Bhanda District 2,450,316 558 Kaabong District 7,116,493 559 Kaabong District 3,743,293 561 Kaliro District 3,218,044 563 Koboko District 3,218,044 564 Amolatar District 4,939,316 565 Amuria District 2,513,322 569 Nakacke District 2,513,322 569 Natacke District 2,275,479 571 Budaka District 2,275,479 572 Dokolo District 2,275,479 573 Dokalo Di | | + | |
| 549 Rakai District 4,046,891 550 Rakaugiri-District 2,291,112 551 Sembabule District 3,723,199 552 Sironko District 2,659,968 554 Tororo District 5,439,805 555 Wakiso District 5,439,805 556 Yumbe District 5,196,836 557 Butaleja District 5,196,836 558 Fibala District 7,116,493 560 Isingiro District 3,146,608 561 Kaliro District 3,166,088 562 Kunbura District 3,166,088 563 Koboko District 3,218,044 564 Amolatar District 2,597,604 565 Amuria District 2,598,688 566 Amuria District 2,598,888 570 Anuci District 2,598,888 571 Budaka District 2,598,888 573 Budaka District 2,257,479 574 Maracha District 2,257,494 575 Dokolo District 2,275,479 576 Bulkaa Dis | | | |
| 550- Rukungiri-District 2,291,112 551 Sembabule District 2,422,424 552 Sironko District 2,659,968 554 Tororo District 4,528,636 555 Wakiso District 5,139,805 566 Yumbe District 5,169,836 575 Wakiso District 5,169,836 576 Yumbe District 5,169,836 577 Butaleja District 7,116,493 560 Isingiro District 3,743,293 561 Isingiro District 3,743,293 562 Kinhura District 2,957,604 563 Koboko District 3,218,044 564 Amolatar District 4,393,516 567 Bukwo District 2,513,322 568 Manafwa District 2,513,322 569 Nakascke District 2,513,322 567 Bukwo District 2,237,956 570 Amuru District 2,275,479 574 Namutumba District 2,270,545 577 </td <td></td> <td></td> <td></td> | | | |
| 551 Sembabule District 2,422,424 552 Sironko District 3,723,199 553 Soroti District 4,528,636 554 Tororo District 4,528,636 555 Wakiso District 5,499,805 556 Yumbe District 5,196,836 557 Butaleja District 5,196,836 558 Ibanda District 7,116,493 560 Isingiro District 3,743,293 561 Kalnon District 3,166,608 562 Kuhura District 3,166,608 563 Koboko District 3,218,044 564 Amolatar District 2,957,604 567 Bukwo District 1,864,339 568 Manafwa District 2,513,322 569 Nakascke District 2,588,858 570 Amuru District 3,157,119 572 Oyam District 2,275,479 574 Namuuru District 2,275,479 575 Dokolo District 2,250,545 577 Maracha District 2,250,545 577 Maracha Dist | | | 1 . |
| 552 Sironko District 3,723,199 553 Soroti District 2,659,968 554 Toror District 5,439,805 555 Wakiso District 5,439,805 556 Yumbe District 6,198,580 557 Butaleja District 5,196,836 558 Ibanda District 7,116,493 560 Isingiro District 3,743,293 561 Kaliro District 3,218,044 562 Kiruhura District 2,957,604 563 Abooko District 2,557,604 564 Amoiatar District 2,557,604 565 Amuria District 2,557,604 566 Andwa District 2,513,322 567 Bukwo District 2,513,322 568 Mityana District 2,513,322 569 Nakascke District 2,275,479 571 Budaka District 2,275,479 572 Namurub District 2,327,956 575 Dokolo District 2,614,679 576 Bulisa District 2,250,545 577 Maracha Distr | | - | |
| 553 Soroti District 2,659,968 554 Tororo District 4,528,636 555 Wakiso District 5,439,805 556 Yumbe District 5,198,805 557 Butaleja District 5,196,836 558 Ibanda District 2,450,316 559 Kaabong District 7,116,493 560 Isingiro District 3,743,293 561 Kaliro District 3,186,444 562 Kiruhura District 3,218,044 563 Koboko District 3,218,044 564 Amoitar District 4,980,389 566 Manafwa District 4,980,389 567 Bukwo District 1,804,339 568 Miyana District 2,558,858 570 Amuru District 2,558,858 571 Budaka District 3,157,119 572 Oyam District 5,64,660 573 Abim District 2,250,545 577 Maracha District 2,250,545 577 Maracha District 2,250,545 577 Maracha District <td></td> <td></td> <td></td> | | | |
| 554 Tororo District 4,528,636 555 Wakiso District 5,439,805 556 Yumbe District 5,196,836 557 Butaleja District 2,450,316 558 Ibanda District 7,116,493 560 Isingiro District 3,743,293 561 Kaliro District 3,166,608 563 Koboko District 2,957,604 564 Amoitat District 2,957,604 565 Amuria District 2,957,604 566 Manafwa District 2,957,604 567 Bukwo District 2,513,322 568 Miayaan District 2,513,322 569 Nakascke District 2,259,858 570 Amuru District 2,259,858 571 Budake District 2,227,956 575 Dokolo District 2,250,545 577 Maracha District 2,250,545 577 Maracha District 2,253,466 578 Bukedea District 2,253,466 579 Budua District 2,253,266 579 Budua District | | | |
| 555 Wakiso District 5,439,805 556 Yumbe District 6,198,580 557 Butaleja District 5,196,836 558 Ibanda District 7,116,493 560 Isingiro District 3,743,293 561 Kaliro District 3,743,293 562 Kiruhura District 3,166,608 563 Koboko District 3,218,044 564 Amolatar District 2,957,604 565 Amuria District 4,980,389 566 Manafwa District 4,980,389 566 Manafwa District 2,513,322 567 Mukyan District 2,513,322 568 Mityana District 2,259,858 570 Amuru District 2,275,479 571 Budaka District 2,275,479 572 Oyann District 2,250,545 577 Maracha District 2,250,545 577 Maracha District 2,250,545 577 Bukdea District 2,250,545 577 | | | |
| 556 Yumbe District 6,198,580 557 Butaleja District 5,196,836 558 Ibanda District 2,450,316 559 Kaabong District 3,743,293 560 Isingiro District 3,166,608 563 Koboko District 3,218,044 564 Amolatar District 2,957,604 565 Amuria District 4,980,389 566 Manafwa District 4,980,389 566 Manafwa District 2,513,322 569 Nakascke District 2,598,858 570 Amuru District 3,157,119 571 Budaka District 2,275,479 572 Nakascke District 2,275,479 574 Namutumba District 2,275,479 575 Dokolo District 2,275,479 576 Bulisa District 2,275,536 577 Maracha District 2,232,956 577 Dokolo District 3,746,620 578 Bulda District 2,263,545 579 Bududa District 2,263,545 579 Bududa D | | | |
| 557 Butaleja District 5,196,836 558 Ibanda District 2,450,316 559 Kaabong District 3,743,293 561 Kaliro District 3,166,608 562 Kiruhura District 3,166,608 563 Koboko District 3,218,044 564 Amolatar District 2,957,604 565 Amuria District 4,980,389 566 Manafwa District 2,957,604 567 Bukwo District 1,804,339 568 Mityana District 2,513,322 569 Nakascke District 2,598,858 570 Amuru District 3,157,119 571 Budaka District 3,157,119 572 Oyam District 2,275,479 574 Namutumba District 2,275,479 575 Dokolo District 2,205,455 577 Maracha District 2,232,7956 575 Dokolo District 3,746,620 578 Bulias District 2,253,446 579 Budua District 3,225,346 579 Budua Distr | | | |
| 558 Ibanda District 2,450,316 559 Kaabong District 7,116,493 560 Isingiro District 3,743,293 561 Kaliro District 1,985,348 562 Kiruhura District 3,166,608 563 Koboko District 2,957,604 564 Amolatar District 2,957,604 565 Amuria District 4,980,389 566 Manafwa District 2,513,322 567 Bukwo District 2,598,858 570 Amuru District 2,275,479 571 Budaka District 5,614,679 575 Dokolo District 3,746,620 576 Bulisa District 2,237,956 577 Maracha District 2,250,545 577 Maracha District 3,746,620 578 Buda District 2,244,074 580 Lyantonde District 3,225,346 577 Maracha District 3,225,346 578 Budada District 3,225,346 579 Budada District 3,225,346 579 Budada Distr | | | |
| 559 Kaabong District 7,116,493 560 Isingiro District 3,743,293 561 Kaliro District 3,166,608 562 Kiruhura District 3,166,608 563 Koboko District 3,218,044 564 Amolatar District 2,957,604 565 Amuria District 4,980,389 566 Manafwa District 4,393,516 567 Bukwo District 1,804,339 568 Mityana District 2,513,322 569 Nakascke District 2,598,858 570 Amuru District 4,051,047 571 Budaka District 2,275,479 572 Oyam District 2,275,479 574 Namutumba District 2,275,479 575 Dokolo District 5,614,679 576 Bulisa District 2,250,545 577 Maracha District 2,273,556 578 Bukedea District 3,225,346 579 Bududa District 3,225,346 582 Buikwe District 2,557,288 584 Kyegegwa D | | • | |
| 560 Isingiro District 3,743,293 561 Kaliro District 1,985,348 562 Kiruhura District 3,166,608 563 Koboko District 3,218,044 564 Amolatar District 2,957,604 565 Amuria District 4,980,389 566 Manafwa District 4,393,516 567 Bukwo District 1,804,339 568 Mityana District 2,513,322 569 Nakascke District 2,598,858 570 Amuru District 4,051,047 571 Budaka District 2,275,479 572 Oyam District 2,275,479 573 Abim District 2,275,479 574 Namutumba District 2,250,545 575 Dokolo District 5,614,679 576 Buliisa District 2,275,432 577 Maracha District 2,250,545 577 Maracha District 3,225,346 578 Bukedea District 3,225,346 579 Bududa District 2,557,288 584 Kyegegwa Di | | | |
| 561 Kaliro District 1,983,348 562 Kiruhura District 3,166,608 563 Koboko District 3,218,044 564 Amolatar District 2,957,604 565 Amuria District 4,980,389 566 Manafwa District 4,980,389 566 Manafwa District 1,804,339 567 Bukwo District 2,513,322 569 Nakaseke District 2,598,858 570 Amuru District 4,051,047 571 Budaka District 3,157,119 572 Oyam District 2,275,479 574 Nanutumba District 2,250,545 575 Dokolo District 2,736,536 576 Bulisa District 2,736,536 577 Maracha District 2,746,620 578 Bukedea District 2,253,446 589 Busedea District 3,225,346 580 Lyantonde District 3,225,346 582 Buikwe District 2,557,288 584 Kyegegwa District 1,769,903 585 Lamwo D | | 5 | |
| 562 Kiruhura District 3,166,608 563 Koboko District 3,218,044 564 Amolatar District 2,957,604 565 Amuria District 4,980,389 566 Manafwa District 4,393,516 567 Bukwo District 1,804,339 568 Mityana District 2,513,322 569 Nakaseke District 2,598,858 570 Amuru District 4,051,047 571 Budaka District 3,157,119 572 Oyam District 2,275,479 574 Namutumba District 2,250,545 575 Dokolo District 3,746,620 578 Bukedea District 2,242,074 580 Lyantonde District 3,225,346 582 Buikwe District 3,225,346 583 Buyende District 2,557,288 584 Kyegegwa District 2,557,288 584 Kyegegwa District 1,769,903 585 Lamwo District 4,799,955 586 Otuke District 3,197,987 | | • | |
| 563 Koboko District 3,218,044 564 Amolatar District 2,957,604 565 Amuria District 4,980,389 566 Manafwa District 4,393,516 567 Bukwo District 1,804,339 568 Mityana District 2,513,322 569 Nakaseke District 2,598,858 570 Amuru District 4,051,047 571 Budaka District 3,157,119 572 Oyam District 6,638,600 573 Abim District 2,275,479 574 Namutumba District 2,250,545 577 Maracha District 2,250,545 577 Maracha District 2,736,536 579 Bududa District 2,260,545 577 Maracha District 3,225,346 582 Buikwe District 2,251,222 583 Buyende District 2,557,288 584 Kyegegwa District 1,769,903 585 Lamwo District 2,923,426 587 Zombo District 3,197,987 | | | |
| 564 Amolatar District 2,957,604 565 Amuria District 4,980,389 566 Manafwa District 4,393,516 567 Bukwo District 1,804,339 568 Mityana District 2,513,322 569 Nakaseke District 2,598,858 570 Amuru District 4,051,047 571 Budaka District 3,157,119 572 Oyam District 6,638,600 573 Abim District 2,250,545 574 Namutumba District 2,250,545 575 Dokolo District 3,746,620 576 Buliisa District 2,276,536 577 Maracha District 3,225,346 578 Bukedea District 3,225,346 579 Bududa District 3,225,346 582 Buikwe District 2,557,288 584 Kyegegwa District 1,769,903 585 Lamwo District 2,923,426 587 Zombo District 3,197,987 | | | |
| 565 Amuria District 4,980,389 566 Manafwa District 4,393,516 567 Bukwo District 1,804,339 568 Mityana District 2,513,322 569 Nakaseke District 2,598,858 570 Amuru District 4,051,047 571 Budaka District 3,157,119 572 Oyam District 6,638,600 573 Abim District 2,275,479 574 Namutumba District 2,2327,956 575 Dokolo District 5,614,679 576 Buliisa District 2,236,545 577 Maracha District 2,736,536 579 Bududa District 2,641,679 574 Buikweda District 3,225,346 578 Buikwe District 2,557,288 584 Kyegegwa District 1,769,903 585 Lamwo District 2,923,426 586 Otuke District 2,923,426 587 Zombo District 3,197,987 | | | |
| 566 Manafwa District 4,393,516 567 Bukwo District 1,804,339 568 Mityana District 2,513,322 569 Nakaseke District 2,598,858 570 Amuru District 4,051,047 571 Budaka District 3,157,119 572 Oyam District 6,638,600 573 Abim District 2,275,479 574 Namutumba District 2,327,956 575 Dokolo District 5,614,679 576 Buliisa District 2,230,545 577 Maracha District 2,736,536 579 Bududa District 2,442,074 580 Lyantonde District 3,225,346 582 Buikwe District 2,557,288 584 Kyegegwa District 1,769,903 585 Lamwo District 4,799,955 586 Otuke District 2,923,426 587 Zombo District 3,197,987 | | | |
| 567 Bukwo District 1,804,339 568 Mityana District 2,513,322 569 Nakaseke District 2,598,858 570 Amuru District 4,051,047 571 Budaka District 3,157,119 572 Oyam District 6,638,600 573 Abim District 2,275,479 574 Namutumba District 2,232,956 575 Dokolo District 5,614,679 576 Buliisa District 2,250,545 577 Maracha District 3,746,620 578 Bukeda District 2,736,536 579 Bududa District 1,587,212 580 Lyantonde District 3,225,346 582 Buikwe District 2,557,288 584 Kyegegwa District 1,769,903 585 Lamwo District 2,923,426 587 Zombo District 3,197,987 | | | |
| 568 Mityana District 2,513,322 569 Nakaseke District 2,598,858 570 Amuru District 3,157,119 571 Budaka District 3,157,119 572 Oyam District 6,638,600 573 Abim District 2,275,479 574 Namutumba District 2,2327,956 575 Dokolo District 5,614,679 576 Buliisa District 2,230,545 577 Maracha District 2,736,536 578 Bukedea District 2,736,536 579 Budua District 1,587,212 581 Amudat District 3,225,346 582 Buikwe District 2,557,288 584 Kyegegwa District 1,769,903 585 Lamwo District 2,923,426 587 Zombo District 3,197,987 | | | |
| 569 Nakaseke District 2,598,858 570 Amuru District 4,051,047 571 Budaka District 3,157,119 572 Oyam District 6,638,600 573 Abim District 2,275,479 574 Namutumba District 2,327,956 575 Dokolo District 5,614,679 576 Buliisa District 2,736,536 577 Maracha District 2,736,536 578 Bukedea District 2,736,536 579 Bududa District 2,442,074 580 Lyantonde District 3,225,346 582 Buikwe District 2,557,288 584 Kyegegwa District 2,557,288 585 Lamwo District 1,769,903 585 Lamwo District 2,923,426 587 Zombo District 3,197,987 | | | |
| 570 Amuru District 4,051,047 571 Budaka District 3,157,119 572 Oyam District 6,638,600 573 Abim District 2,275,479 574 Namutumba District 2,327,956 575 Dokolo District 5,614,679 576 Buliisa District 2,250,545 577 Maracha District 3,746,620 578 Bukedea District 2,736,536 579 Bududa District 2,442,074 580 Lyantonde District 3,225,346 582 Buikwe District 2,557,288 584 Kyegegwa District 1,769,903 585 Lamwo District 2,923,426 587 Zombo District 3,197,987 | | 2 | |
| 571 Budaka District 3,157,119 572 Oyam District 6,638,600 573 Abim District 2,275,479 574 Namutumba District 2,327,956 575 Dokolo District 5,614,679 576 Buliisa District 2,250,545 577 Maracha District 3,746,620 578 Bukedea District 2,736,536 579 Bududa District 2,736,536 579 Bududa District 2,442,074 580 Lyantonde District 1,587,212 581 Amudat District 2,557,288 582 Buikwe District 2,557,288 584 Kyegegwa District 1,769,903 585 Lamwo District 2,923,426 586 Otuke District 2,923,426 587 Zombo District 3,197,987 | | | |
| 572 Oyam District 6,638,600 573 Abim District 2,275,479 574 Namutumba District 2,327,956 575 Dokolo District 5,614,679 576 Buliisa District 2,250,545 577 Maracha District 3,746,620 578 Bukedea District 2,736,536 579 Bududa District 2,442,074 580 Lyantonde District 1,587,212 581 Amudat District 2,641,422 583 Buyende District 2,557,288 584 Kyegegwa District 1,769,903 585 Lamwo District 2,923,426 587 Zombo District 3,197,987 | | | |
| 573 Abim District 2,275,479 574 Namutumba District 2,327,956 575 Dokolo District 5,614,679 576 Buliisa District 2,250,545 577 Maracha District 3,746,620 578 Bukedea District 2,442,074 580 Lyantonde District 2,641,422 581 Amudat District 2,557,288 582 Buikwe District 2,557,288 584 Kyegegwa District 1,769,903 585 Lamwo District 2,923,426 587 Zombo District 3,197,987 | | | |
| 574 Namutumba District 2,327,956 575 Dokolo District 5,614,679 576 Buliisa District 2,250,545 577 Maracha District 3,746,620 578 Bukedea District 2,736,536 579 Bududa District 2,442,074 580 Lyantonde District 1,587,212 581 Amudat District 2,641,422 583 Buyende District 2,557,288 584 Kyegegwa District 1,769,903 585 Lamwo District 2,923,426 587 Zombo District 3,197,987 | | 5 | |
| 575 Dokolo District 5,614,679 576 Buliisa District 2,250,545 577 Maracha District 3,746,620 578 Bukedea District 2,736,536 579 Bududa District 2,442,074 580 Lyantonde District 1,587,212 581 Amudat District 2,641,422 583 Buyende District 2,557,288 584 Kyegegwa District 1,769,903 585 Lamwo District 2,923,426 587 Zombo District 3,197,987 | | | |
| 576 Buliisa District 2,250,545 577 Maracha District 3,746,620 578 Bukedea District 2,736,536 579 Bududa District 2,442,074 580 Lyantonde District 1,587,212 581 Amudat District 3,225,346 582 Buikwe District 2,641,422 583 Buyende District 2,557,288 584 Kyegegwa District 1,769,903 585 Lamwo District 2,923,426 587 Zombo District 3,197,987 | | | 1 |
| 577 Maracha District 3,746,620 578 Bukedea District 2,736,536 579 Bududa District 2,442,074 580 Lyantonde District 1,587,212 581 Amudat District 3,225,346 582 Buikwe District 2,641,422 583 Buyende District 2,557,288 584 Kyegegwa District 1,769,903 585 Lamwo District 2,923,426 587 Zombo District 3,197,987 | | | |
| 578 Bukedea District 2,736,536 579 Bududa District 2,442,074 580 Lyantonde District 1,587,212 581 Amudat District 3,225,346 582 Buikwe District 2,641,422 583 Buyende District 2,557,288 584 Kyegegwa District 1,769,903 585 Lamwo District 4,799,955 586 Otuke District 2,923,426 587 Zombo District 3,197,987 | | | |
| 579 Bududa District 2,442,074 580 Lyantonde District 1,587,212 581 Amudat District 3,225,346 582 Buikwe District 2,641,422 583 Buyende District 2,557,288 584 Kyegegwa District 1,769,903 585 Lamwo District 4,799,955 586 Otuke District 2,923,426 587 Zombo District 3,197,987 | | | 1 |
| 580 Lyantonde District 1,587,212 581 Amudat District 3,225,346 582 Buikwe District 2,641,422 583 Buyende District 2,557,288 584 Kyegegwa District 1,769,903 585 Lamwo District 4,799,955 586 Otuke District 2,923,426 587 Zombo District 3,197,987 | | | · · · |
| 581 Amudat District 3,225,346 582 Buikwe District 2,641,422 583 Buyende District 2,557,288 584 Kyegegwa District 1,769,903 585 Lamwo District 4,799,955 586 Otuke District 2,923,426 587 Zombo District 3,197,987 | | | |
| 582 Buikwe District 2,641,422 583 Buyende District 2,557,288 584 Kyegegwa District 1,769,903 585 Lamwo District 4,799,955 586 Otuke District 2,923,426 587 Zombo District 3,197,987 | | 5 | |
| 583 Buyende District 2,557,288 584 Kyegegwa District 1,769,903 585 Lamwo District 4,799,955 586 Otuke District 2,923,426 587 Zombo District 3,197,987 | | | |
| 584 Kyegegwa District 1,769,903 585 Lamwo District 4,799,955 586 Otuke District 2,923,426 587 Zombo District 3,197,987 | | | |
| 585 Lamwo District 4,799,955 586 Otuke District 2,923,426 587 Zombo District 3,197,987 | | ÷ | |
| 586 Otuke District 2,923,426 587 Zombo District 3,197,987 | | | · · · |
| 587 Zombo District 3,197,987 | | | |
| | | | 2,923,426 |
| 588 Albetong District 4,907,071 | | | 3,197,987 |
| | | - | 4,907,071 |
| 589 Bulambuli District 2,909,126 | 589 | Bulambuli District | 2,909,126 |
| 590 Buvuma District 2,443,621 | 590 | Buvuma District | 2,443,621 |

| | | • | • | |
|-----------|---------------|---------------------|-------|------|
| An | nrO | $nr_{1/2}$ | tion | Act |
| $\mu \mu$ | $\rho i \phi$ | $\nu \iota \iota u$ | ***** | 1100 |

| 591 | Gomba District | | 1,448,192 |
|----------|-------------------------------------|----------|---------------|
| 592 | | | 3,667,812 |
| 593 | | | 2,203,556 |
| 594 | Namayingo District | | 2,746,477 |
| 595 | | | 2,014,206 |
| 596 | Serere District | | 3,895,112 |
| 597 | Kyankwanzi District | | 1,797,967 |
| 598 | Kalungu District | | 1,553,179 |
| 599 | Lwengo District | | 1,938,830 |
| 600 | Bukomansimbi District | | 1,570,522 |
| 601 | Mitooma District | | 1,487,601 |
| .602 | Rubirizi District | | 1,555,085 |
| 603 | Ngora District | | 2,477,379 |
| 604 | Napak District | | 3,854,925 |
| 605 | Kibuku District | :- | 2,331,944 |
| 606 | Nwoya District | - | 2,296,711 |
| 607 | Kole District | - | 3,438,916 |
| 608 | Butambala District | | 1,716,003 |
| 609 | Sheema District | <u>p</u> | 1,431,003 |
| 610 | Buhweju District | | 1,238,553 |
| 611 | Agago District | | 6,696,006 |
| 612 | Kween District | 1 1 | 2,516,141 |
| 751 | Arua Municipal Council | | 835,798 |
| 752 | Entebbe Municipal Council | * | 489,193 |
| 753 | Fort-Portal Municipal Council | | 465,364 |
| 754 | Gulu Municipal Council | | 946,294 |
| 755 | Jinja Municipal Council | | 410,006 |
| 757 | Kabale Municipal Council | | 194,006 |
| 758 | Lira Municipal Council | | 1,271,538 |
| 759 | Masaka Municipal Council | | 334,069 |
| 760 | Mbale Municipal Council | | 1,214,668 |
| 761 | Mbarara Muninicipal Council | - :,, | 656,512 |
| 762 | Moroto Municipal Council | 2 | 630,112 |
| 763 | Soroti Municipal Council | | 449,386 |
| 764 | Tororo Municipal Council | | 682,598 |
| 770 | Kasese Municipal Council | | 416,507 |
| 71 71 | Hoima Municipal Council | | 141,586 |
| 72 | Mukono Municipal Council | | 316,736 |
| '73 | Iganga Municipal Council | | 286,115 |
| '74 | Masindi Municipal Council | | 487,884 |
| '75 | Ntungamo Municipal Council | | 125,516 |
| 76 | Busia Municipal Council | | 573,014 |
| 77 | Bushenyi - Ishaka Municipal Council | | 214,416 |
| 78 | Rukungiri Municipal Council | | 149,146 |
| | TOTAL | | 8,902,187,020 |



This printed impression has been carefully compared by me with the bill which was passed by Parliament and found by me to be at true copy of the bill. PARLIAMENTARY LIBRARY P. O Box 7178, KAMPALA 107 OCT 2011 CALLENC Clerk to Parliamen

